TRACKER OX400



OX400 PACKAGES & ACCESSORIES

HAULS-ALL KIT - 10001866PKG

Here's how to customize your 0X400 with our most popular trail riding essentials.



SPLIT WINDSHIELD (699872)



REARVIEW MIRROR (10001080)



BED NET KIT (652838)



BED D-RING KIT (652349)

SPLIT WINDSHIELD

PART #: 699872



TURN SIGNAL

PART #: 699044



REAR VIEW MIRROR

PART #: 10001080



SIDE VIEW MIRROR

PART #: 652450



^{*}No haggle no hassle™ National Price. Prices, package quantities, specifications and materials may change without notice. For more information, visit **TRACKEROFFROAD.COM.**

OX 400 ACCESSORY OFFERINGS

BED NET KIT

BED D-RING KIT

PART #: 652838

PART #: 652349

- Attaches to the bed behind the seat.
- Provides a secure, convenient location to store items such as straps or gloves.



- Adds tie down points to the bed.
- Four D-rings included.



BED DIVIDER KIT

BED TOOL HOLDER KIT

PART #: 652657

PART #: 652510

- Divides the bed into portions of varying size.



- Convenient storage of long-handled tools, such as shovels, rakes, or brooms.
- Includes one bed divider.



EQUIPMENT RACK KIT

QUICK FIST MINI

PART #: 652615

PART #: 664375

- Adds a rack to the side of the bed with hooks for carrying various equipment such as hoses.



- Combine with the Equipment Rack to secure items such as weed whackers or hand tools.



OX 400 ACCESSORY OFFERINGS

SPARK ARRESTOR

TUNE-UP KIT

PART #: 680463

PART #: 611879

- Required for usage on most public lands.
- Refer to local and federal law for requirements.





RAM TWIST LOCK SUCTION CUP MOUNT

RAM TWIST LOCK FLAT SURFACE MOUNT

PART #: RAP-B-166-UN7U

PART #: RAP-B-138-UN7

The suction cup, twist lock base is designed to have a strong hold on glass and non-porous plastic surfaces, including adhesive disks. Holder Dimensions: minimum width is 1.875", maximum width is 3.25" - depth is 0.875".

Universal X-Grip cell/phone holder. Kit includes: 3.3" twist lock suction cup base double socket system and universal spring loaded X-Grip holder for cell phones.





Designed into mount is a 1" diameter patented rubber ball and socket system with adjustment points at both ends of the socket arm. Holder dimensions: minimum width is 1.875", maximum width is 3.25" - depth is 0.875". Kit includes: 2.5" diameter round base with the universal AMPS hole pattern, double socket arm, and universal spring loaded X-Grip holder for cell phones.

ANGLE HITCH PART #: 646729 PART #: 646727 *Does not include pin.

^{*}No haggle no hassle™ National Price. Prices, package quantities, specifications and materials may change without notice. For more information, visit **TRACKEROFFROAD.COM.**

UNIVERSAL ATV SIDE-BY-SIDE



UNIVERSAL SPORT CART STEERING WHEELS

13" PREMIUM ITALIAN STEERING WHEELS

PART #: 750630PKG - CHROME PART #: 750631PKG - BRUSHED

Italian designed. Premium style and ultimate comfort. 13.8" diameter. 1.6" thickness. Built in Hub for ease of installation. Kit includes: steering wheel with built in hub and installation instruction.



13" STEERING WHEELS

Soft touch 13" and 14" steering wheels with plastic inserts. Easy to install. Available in 10 colors. Kit Includes: 13" or 14" steering wheel, installation hardware, and chrome or black adapter.

13" BLACK AND SILVER

PART #: PF12047PKG - CHROME ADAPTER PART #: PF12048PKG - BLACK ADAPTER



13" WOOD GRAIN

PART #: PF12039PKG - CHROME ADAPTER PART #: PF12040PKG - BLACK ADAPTER



13" RED

PART #: PF12043PKG - CHROME ADAPTER PART #: PF12044PKG - BLACK ADAPTER



13" BLACK AND BLUE

PART #: PF12051PKG - CHROME ADAPTER PART #: PF12052PKG - BLACK ADAPTER



13" BLACK AND YELLOW

PART #: PF12055PKG - CHROME ADAPTER PART #: PF12056PKG - BLACK ADAPTER



13" BLACK

PART #: PF12067PKG - CHROME ADAPTER PART #: PF12068PKG - BLACK ADAPTER



UNIVERSAL SPORT CART STEERING WHEELS

14" STEERING WHEELS

Soft touch 13" and 14" steering wheels with plastic inserts. Easy to install. Available in 10 colors. Kit Includes: 13" or 14" steering wheel, installation hardware, and chrome or black adapter

14" BLACK

PART #: PF10114PKG - CHROME ADAPTER PART #: PF10121PKG - BLACK ADAPTER



14" CARBON FIBER

PART #: PF12035PKG - CHROME ADAPTER PART #: PF12036PKG - BLACK ADAPTER



14" BLACK WITH CHROME

PART #: PF12063PKG - CHROME ADAPTER PART #: PF12064PKG - BLACK ADAPTER



14" BLACK WITH RED STITCHING

PART #: PF12059PKG - CHROME ADAPTER PART #: PF12060PKG - BLACK ADAPTER



UNIVERSAL MOWING

57" DELUXE BRUSH MOWER

PART #: 2436-997

23 HP Briggs & Stratton® Intek™ twin-cylinder engine with electric start (battery not included). 57" cut width. Heavy-duty, 10-gauge steel deck. 4-tire design adds support on uneven ground. Cuts up to 2" diameter saplings and brush. 2" to 8" height adjustment from two independent cranks. Reduces bunching and gives discharge a mulched look from twin 30" blades. Allow 2 to 3 weeks for delivery.



570, 700EPS, 500S, 800SX, 800SX CREW, SVX1000

44" BRUSH MOWER

PART #: 2436-996

19.5 HP Briggs & Stratton Intek electric start engine (battery not included). 44" cutting width; single crank easily adjusts cutting height from 2" to 8". 10-gauge steel main deck with 7-gauge side plates. Cuts up to 2" diameter saplings while twin blade design provides mulching capability. Universal articulating hitch allows you to cut to the left, to the right, or directly behind your ATV. 4-tire design provides increased stability and ease over rough terrain. 3-gallon gas tank. Allow 2 to 3 weeks for delivery.



570, 700EPS, 500S, 800SX, 800SX CREW, SVX1000

60" FINISH MOWER

PART #: 2436-061

19.5 HP Briggs & Stratton Intek OHV electric start engine (battery not included). 58" cutting width; 1" to 4" cutting height range. Rugged 11-gauge-thick steel main deck and reinforcement plates. Increased capacity and cut quality from wide side discharge, deep deck design and 3" to 20" blades. Low-profile design makes it easy to mow under low tree branches. Large 3-gallon gas tank provides 3 to 3.5 hours of run time. Allow 2 to 3 weeks for delivery.



570, 700EPS, 500S, 800SX, 800SX CREW, SVX1000

ELECTRIC LIFT

PART #: 1436-242 - FITS 57" DELUXE BRUSH MOWER (1436-251)

PART #: 1436-712 - FITS 44" BRUSH MOWER (1436-710)

Allows for quick cutting-height changes on the go with a 1,500 lb. linear screw actuator.



570, 700EPS, 500S, 800SX, 800SX CREW, SVX1000



 $WARNING: Cancer\ and\ Reproductive\ Harm\ -\ www.P65Warnings.ca.gov.$

This WARNING applies to all items that can be ordered on this page.

UNIVERSAL SPRAYER, TRAILER, AND LIGHTING

ECONO SPRAYER

PART #: 2436-981

Large 20-gallon capacity. Spot sprayer with 0.9-GPM pump and built-in switch. 15' hose with lightweight wand for extended reach. Universal fit requires two Ratchet Tie-Downs.



570, 700EPS

CARGO TRAILER



PART #: 2436-986

Rugged, high-impact polyethylene construction. 20-cu.-ft., 1,000 lb. maximum payload capacity. Large flotation tires with high-speed wheel hubs and bearings. Power rail technology that never rusts, rots, or wears out. Easy-unload tilt bed. Includes 2" coupler receiver. 65" L x 46" W x 14" D.

570, 700EPS, 500S, 800SX, 800SX CREW, SVX1000

LED HEADLIGHT BULBS

PART #: 2436-804 (PAIR) - 800SX, 800SX CREW

PART #: 2436-813 (PAIR) - 570, 700, 500S, & XTR1000

Philips Lumileds. 4,000 lumens per set. 6,000K color temperature. Copper weave heat sink for extended life. Adjustable positioning collar for optimal light output. Two-year limited warranty. Made in USA.



UNIVERSAL



UNIVERSAL ELECTRONICS

ACCESSORY PLUG KIT

PART #: 0436-435

Powers 12-volt DC accessories from a cigarette-lighter-style outlet. 15 amps max.



ACCESSORY EXTENSION HARNESSES

PART #: 1436-834 - 24"

PART #: 1436-643 - 66"

Used to extend any Style 21 accessory plug. Allows you to add lights where you want them.



ELECTRICAL PLUG

PART #: 0436-087

Add 12-volt DC accessory plug (Style 21) to your vehicle. Links power to trailered accessories with a 12-volt DC connection. 12" plug-in link. 15 amps max.



570, 700EPS, 500S, 800SX, 800SX CREW, SVX1000, XTR1000, EV

SWITCH

PART #: 1436-178

Non-backlit on/off switch for additional accessories.



LED LIGHT BAR SWITCH

PART #: 2441-357 DUAL LED LIGHT BAR

PART #: 0409-204 SINGLE LED LIGHT BAR





SWITCH MOUNT PANEL KIT

PART #: 1436-008

Includes switch panel and two plugs for installing added accessories. Accommodates rectangular-style switches.





570, 700EPS, 500S, 800SX, 800SX CREW, SVX1000, XTR1000, EV

ACCESSORY ADAPTERS

PART #: 1639-623 - 2-OUTLET

PART #: 1639-624 - 3-OUTLET

Conveniently plugs into 12-volt accessory plug (Style 21). Powers multiple 12-volt accessories. 15 amps max.



570, 700EPS, 500S, 800SX, 800SX CREW, SVX1000, XTR1000, EV

POWER & NOISE FILTER

PART #: 2436-134

Lightbar in-line filter to avoid static when operating a Lightbar and a radio. Deutsch connection required.



SVX1000, EV

^{*}No haggle no hassle™ National Price. Prices, package quantities, specifications and materials may change without notice. For more information, visit **TRACKEROFFROAD.COM.**

UNIVERSAL ACCESSORIES

RATCHET TIE-DOWNS

SHOCKSTRAP RATCHET STRAP

PART #: 2436-983

PART #: 2436-985

Spring-loaded retainer clips prevent S-hooks from falling off. Comfortable ratchet-handle grip. Large grab handle for easy length adjustment. 1.125" x 102", 1,200 lb. rating. Sold in pairs.





570, 700EPS, 500S, 800SX, 800SX CREW, SVX1000, XTR1000, EV

STANDARD TIE-DOWNS

TOW STRAP WITH CLEVIS

PART #: 7639-181

PART #: 2436-491

Secures ATV to trailer with high-quality, durable, 69" nylon straps. 1,000 lb. rating; sold in pairs.



10,000 lb. tensile strength for durability. Heavy-duty, 20' tow strap with included storage bag. Looped at ends with easy-attach, rust-resistant, zinc-plated shackles.



570, 700EPS, 500S, 800SX, 800SX CREW, SVX1000, XTR1000, EV

REGISTRATION PLATE

GRAB HANDLES

PART #: 2436-286 - BLACK

PART #: 2436-984

4" x 7.75" aluminum plate. Powder-coat finish. Includes letter assortment, coated clamps, and hardware. May require drilling for universal fit.



Convenient multiuse grab handles for ROPS. Features nonslip grip connection. Sold in pairs.



570, 700EPS, 500S, 800SX, 800SX CREW, SVX1000, XTR1000, EV

500S, 800SX, 800SX CREW, EV

UNIVERSAL ACCESSORIES

TRAILSIDE KIT

PART #: 2436-989

Perfect for any rider. Provides trail repair essentials should that unwanted moment happen. Includes: Air Compressor, tire repair kit, jumper cables, ratchet tie-down straps, tow strap, zip ties, duct tape, cloth rags, first aid kit.

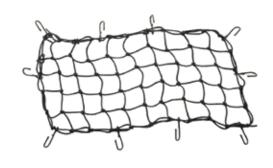


570, 700EPS, 500S, 800SX, 800SX CREW, SVX1000, XTR1000, EV

CARGO NET

PART #: 2436-454

Versatile 15" x 30" net with coated steel hooks. Secures cargo or other items to rack or cargo bed.



570, 700EPS, 500S, 800SX, 800SX CREW, SVX1000, XTR1000, EV

RECEIVER HITCH & CHROME BALLS

Features rugged, rust-resistant, high-gloss, powder-coated finish. Heavy-duty design for 2" x 2" receivers and 1" shank balls. Includes pin and clip. For off-road use only.







HITCH LOCK

PART #: 1436-855

Durable hardened steel with black finish and quarter-turn lock. Tubular key won't bend, cannot be false-locked. Dust cap included. Ideal for locking your Winch Carrier to the Front Winch Mount. 5/8" pin fits 2" x 2" receivers.



570, 700EPS, 500S, 800SX, 800SX CREW

570, 700EPS, 500S, 800SX, 800SX CREW, SVX1000

UNIVERSAL BATTERY CHARGERS

BATTERY JUMP PACK

PART #: 2436-980

Quickly start your ATV/UTV. Lightweight, long-lasting 8,000 mAh lithium ion power source. Features LCD display, two USB charging ports, and a powerful 3-mode LED light. Cranking current; 400A peak, 200A cranking. Includes smart cables, AC, and 12-volt car charging adapter.



570, 700EPS, 500S, 800SX, 800SX CREW, SVX1000, XTR1000, EV

1.5A BATTERY MAINTAINER

PART #: 8639-357

Fully automatic maintainer for ATV/UTV batteries. Automatic voltage detection. Reverse hook-up protection. Includes alligator clips and ring terminal leads. 12-volt, 1.5A.



570, 700EPS, 500S, 800SX, 800SX CREW, SVX1000, XTR1000, EV

HEAVY-DUTY SEALED BATTERY

PART #: 0445-170

Increased starting power from lead-calcium technology. Leak-free, spillproof design. 30-amp-hour rated. 385 cold-cranking amps. 6.5" L x 5.17" W x 6.9" H.



570, 700EPS, 500S, 800SX, 800SX CREW, SVX1000, XTR1000, EV

UNIVERSAL BATTERY CHARGERS

ADDITIONAL BATTERY LEADS

Comfort indicator leads feature a 3-LED battery condition indicator. Works with 0.8A battery charger [7639-503]

ALLIGATOR CLIPS RING TERMINALS PART #: 5639-420 PART #: 5639-421 **STYLE 21 ADAPTER OUTLET** PART #: 5639-484 PART #: 5639-422 **COMFORT INDICATOR – RING TERMINALS COMFORT INDICATOR - STYLE 21** PART #: 5639-397 PART #: 5639-485

570, 700EPS, 500S, 800SX, 800SX CREW, SVX1000, XTR1000, EV



^{*}No haggle no hassle™ National Price. Prices, package quantities, specifications and materials may change without notice. For more information, visit **TRACKEROFFROAD.COM.**

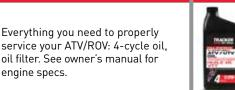
UNIVERSAL OIL & CARE

OIL

Refer to owner's manual for your vehicle's oil and lubricant specifications. All oil products are drop-shipped by supplier, potentially resulting in longer delivery time.

OW-40 SYNTHETIC OIL CHANGE KIT

engine specs.



0W-40 SYNTHETIC OIL



PART #	PART # DESCRIPTION MODEL		PART #	DESCRIPTION	MODEL	
2436-776	76 GALLON XTR1000		2436-785	QUART	UNIVERSAL	
2436-775	GALLON	SVX1000	2436-784	GALLON	UNIVERSAL	
2436-777	GALLON	500S, 570, 700EPS	2436-694	16 GALLON DRUM	UNIVERSAL	
2436-774	GALLON	800SX/800SX CREW	2436-695	55 GALLON DRUM	UNIVERSAL	

15W-50 SYNTHETIC OIL



Full Synthetic 15W-50 is a heavier-viscosity formula of the original, proven Synthetic 4-Cycle Oil. Formulated specifically for hotweather use, it provides ultimate hot-temperature engine protection and prevents thermal breakdown in severe conditions. NOTE: Not recommended for use in ambient temperatures below 32° F heavier viscosity will make starting more difficult in extreme cold.

4 CYCLE 10W-40 OIL



4-cycle oil for use with wet-clutch systems reduces component wear and maximizes transmission protection

PART # DESCRIPTION		MODEL	PART #	DESCRIPTION	MODEL
2436-787	QUART	UNIVERSAL	2436-879	QUART	UNIVERSAL
2436-786	GALLON	UNIVERSAL	2639-103	16 GALLON DRUM	UNIVERSAL

80W-90 GEAR LUBE

Extreme pressure, temperature-stable lubricant for tough conditions. Use in both front and rear differentials and transmissions see applications and exceptions.

PART #	DESCRIPTION	MODEL		
		FRONT & REAR: 570, 700EPS, 500S		
	QUART	FRONT: 800SX, 800SX CREW, XTR1000		
2436-788		REAR: 300, SVX1000 TRANSMISSIONS: 90,300		
		*EXCLUDES REAR: 800SX, 800SX CREW, XTR1000		
		FRONT: SVX1000		

SYNTHETIC EXTREME PRESSURE TRANSAXLE FLUID



TRACKER OFF ROAD Synthetic Extreme Pressure Transaxle Fluid is a full-synthetic lubricant designed to provide complete lubrication and protection for transaxles. Lighter-viscosity formula is more fluid at cold temperatures and remains stable at high temperatures. Protects against wear, oxidation and corrosion. Long-life formula resists shearing.

PART #	DESCRIPTION	MODEL	
2436-789	41 OZ.	REAR TRANSAXLE: 800SX, 800SX CREW XTR1000	

UNIVERSAL OIL & CARE

FRONT DIFFERNTIAL OIL



Cools, lubricates, and protects front differential

Shear stable for longterm duability Excellent anti-wear protection

DOT 4 BRAKE FLUID

Premium fluid designed with corrosion and oxidation inhibitors. Optimizes brake performance if moisture is introduced into the brake system.

PART #	DESCRIPTION	MODEL	PART #	DESCRIPTION	MODEL
2436-795	8 OZ	SVX1000	2436-792	12 OZ.	300, 570, 700EPS, 500S, 800SX, 800SX CREW, SVX1000, XTR1000

TRACKER® ANTIFREEZE 60/40 EXTENDED LIFE



Protects against freezing to -62°F and has boiling point of 270°F. Extended-Life Antifreeze has three times longer service life. Pre-mixed and ready to pour.

PART # DESCRIPTION		MODEL		
2436-794	GALLON	300, 570, 700EPS, 500S, 800SX, 800SX CREW, SVX1000, XTR1000		

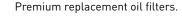
DRUM PUMP



Multi-viscosity spill proof transfer. Made of high quality materials.

PART #	DESCRIPTION
1639-249	16 & 55 GALLON DRUMS

OIL FILTERS





PART #	MODEL			
0812-130	XTR1000			
105041	SVX1000			
0812-110	800SX, 800SX CREW			
0812-034	570, 700EPS, 500S			

VEHICLE WASH AND CLEANER



Concentrated liquid cleaner. Superior cleaning abilitity on heavy mud, trail film and grease. Dries streak and spot free. Biodegradable and Environmentally friendly.

HEAVY DUTY CLEANER & DEGREASER



Highly concentrated liquid cleaner. Removes dirt, oil and grease from floors, walls, parts and engines. Biodegradable plant-based solvents help disolve and remove tree sap, adhesives and paint. Excellent product in water based parts washers.

- 1							
	PART # DESCRIPTION		MODEL	PART #	DESCRIPTION	MODEL	
	4639-631	1 GALLON	UNIVERSAL	4639-637	1 GALLON	UNIVERSAL	
	4639-630	5 GALLON	UNIVERSAL	4639-636	5 GALLON	UNIVERSAL	
	4639-629	30 GALLON	UNIVERSAL	4639-635	30 GALLON	UNIVERSAL	

^{*}No haggle no hassle™ National Price. Prices, package quantities, specifications and materials may change without notice. For more information, visit **TRACKEROFFROAD.COM.**